#### HISTORIC AND DESIGN REVIEW COMMISSION

November 17, 2021

**HDRC CASE NO:** 2021-373

**ADDRESS:** 3215 ROOSEVELT AVE

**LEGAL DESCRIPTION:** NCB 11918 BLK 14 LOT 9 J WEISS SUBD

**ZONING:** C-1, H CITY COUNCIL DIST.: 3

**DISTRICT:** Mission Historic District

APPLICANT: DOUGLAS CAFFEY/EMPIRE CANOPY SIGN AND CONSTRUCTION

**OWNER:** ROOSEVELT REALESTATE GROUP INC

**TYPE OF WORK:** Signage

**APPLICATION RECEIVED:** October 21, 2021

**60-DAY REVIEW:** Not applicable due to City Council Emergency Orders

CASE MANAGER: Edward Hall

**REOUEST:** 

The applicant is requesting a Certificate of Appropriateness for approval to install a signage fascia on each side of the existing fuel canopy. The signage fascia will rear "Sunoco" on the front (east) elevations in flat, non-illuminated letters. Other elevations will only feature new panels with no signage. The proposed signage fascia would feature a length of approximately thirty-six (36) feet on the east and west elevations and approximately 24' – 6" on the north and south elevations. The application notes that the existing canopy flood lights may be used to illuminate the fascia signage.

Monument signage and fuel pump graphics were approved by the HDRC with stipulations on October 20, 2021.

#### **APPLICABLE CITATIONS:**

Historic Design Guidelines, Chapter 6, Guidelines for Signage

#### A. GENERAL

- *i. Number and size*—Each building will be allowed one major and two minor signs. Total requested signage should not exceed 50 square feet.
- *ii.* New signs—Select the type of sign to be used based on evidence of historic signs or sign attachment parts along the building storefront where possible. Design signs to respect and respond to the character and/or period of the area in which they are being placed. Signs should identify the tenant without creating visual clutter or distracting from building features and historic districts.
- *iii.* Scale—Design signage to be in proportion to the facade, respecting the building's size, scale and mass, height, and rhythms and sizes of window and door openings. Scale signage (in terms of its height and width) to be subordinate to the overall building composition.

## C. PLACEMENT AND INSTALLATION

- *i. Location*—Place signs where historically located and reuse sign attachment parts where they exist. Do not erect signs above the cornice line or uppermost portion of a facade wall, or where they will disfigure or conceal architectural details, window openings, doors, or other significant details.
- *ii. Obstruction of historic features*—Avoid obscuring historic building features such as cornices, gables, porches, balconies, or other decorative elements with new signs.
- *iii.* Damage—Avoid irreversible damage caused by installing a sign. For example, mount a sign to the mortar rather than the historic masonry.
- iv. Pedestrian orientation—Orient signs toward the sidewalk to maintain the pedestrian oriented nature of the historic districts.

#### D. DESIGN

- *i. Inappropriate materials*—Do not use plastic, fiberglass, highly reflective materials that will be difficult to read, or other synthetic materials not historically used in the district.
- *ii.* Appropriate materials—Construct signs of durable materials used for signs during the period of the building's construction, such as wood, wrought iron, steel, aluminum, and metal grill work.

iii. Color—Limit the number of colors used on a sign to three. Select a dark background with light lettering to make signs more legible.

*iv. Typefaces*—Select letter styles and sizes that complement the overall character of the building façade. Avoid hard-to-read or overly intricate styles.

## E. LIGHTING

*i. Lighting sources*—Use only indirect or bare-bulb sources that do not produce glare to illuminate signs. All illumination shall be steady and stationary. Internal illumination should not be used.

ii. Neon lighting—Incorporate neon lighting as an integral architectural element or artwork appropriate to the site, if used.

Mission Historic District Design Manual, Chapter 5, Guidelines for Signage

#### A. GENERAL

*i. Provision* — Signage in the Mission Historic District should adhere to the Historic Design Guidelines unless amended by the following provisions for signage in this section of the Mission Manual.

*ii.* Sign types — Use sign types that are appropriate to the character and context of the area principally along the Mission Historic District Primary Road Corridors. Sign types that are not listed as a preferred type in the table below will be considered on a case by case basis.

#### D. LIGHTING

i. Indirect Lighting — Use of indirect or concealed lighting of sign surfaces where the source of lighting is not visible to observers is encouraged. Light fixtures providing indirect lighting to a sign surface, awning, or portion of the building may be observable and should be of high quality, for exterior use and exposure, and considered part of the overall design of the sign and the facade.

*ii. Surface Wall-Neon Lighting* — Surface wallmounted, projecting, and window neon signs are appropriate for use particularly when of high quality and artistic design. Neon lighting, when used, should be incorporated as an integral architectural element of the building.

iii. Lighting of Freestanding Signs — Externally light freestanding signs using landscape lighting or gooseneck lighting

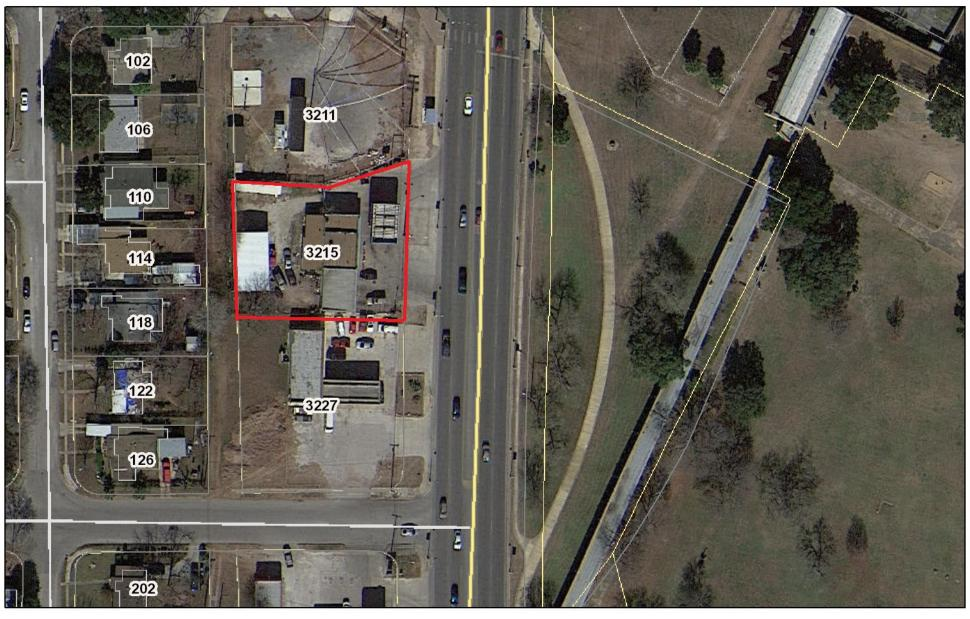
#### **FINDINGS:**

- a. The existing service station at 3215 Roosevelt Avenue is located within the Mission Historic District and is located across Roosevelt Avenue from Mission San Jose, a UNESCO World Heritage Site.
- b. ALLOWABLE SIGNAGE The applicant has proposed signage to include a monument sign, fascia signage, and fuel pump signage. The Historic Design Guidelines recommend one major and two minor signs per application, not to exceed fifty (50) square feet total.
- c. EXISTING SIGNAGE The property at 3215 Roosevelt currently features a number of signs, including a canopy sign on the building and a number of unapproved window graphics. Staff finds that all existing, non-approved signage should be removed.
- d. PREVIOUSLY APPROVED SIGNAGE Monument signage and fuel pump graphics were approved by the HDRC with stipulations on October 20, 2021.
- e. FASCIA SIGNAGE The applicant has proposed to install a signage fascia on each side of the existing fuel canopy. The signage fascia will rear "Sunoco" on the front (east) elevations in flat, non-illuminated letters. Other elevations will only feature new panels with no signage. The proposed signage fascia would feature a length of approximately thirty-six (36) feet on the east and west elevations and approximately 24' 6" on the north and south elevations. The application notes that the existing canopy flood lights may be used to illuminate the fascia signage.

#### **RECOMMENDATION:**

Staff recommends approval of the proposed signage based on finding e with the stipulation that the signage be located on either the north or south façade as to not face directly toward Mission San Jose.

## City of San Antonio One Stop



October 1, 2021

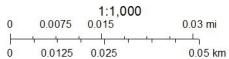
CoSA Addresses

Pre-K Sites

CoSA Parcels

Community Service Centers


**BCAD Parcels** 






# 3215 Roosevelt Ave. San Antonio, TX

BL# 8002199401





TOTAL
IMAGING THE PETROLEUM INDUSTRY FOR OVER 30 YEARS

Revisions:	
Rev. 0 - Original Drawing	05/18/2021

Address: 3215 Roosevelt Ave.	Job Number: SUN-27938-SR	Thi
San Antonio, TX	Date: 05/18/2021	of co
Customer: EMPIRE CANOPY		
Drawn by: JH	Customer Approval:	<

This original drawing is property of T.I. and is not to be exhibited, copied, or reproduced without permission.

----- Please initial here



## **Main ID Sign**

## PREVIOUSLY APPROVED BY THE HDRC

## **Scope of Work:**

Remove existing single-pole sign and dispose. Install new Sunoco spec 5x10 monument sign system to include Sunoco logo, Ultra-Tech panel, 2-product (Regular/Diesel) manual pricer with 2-tier (Cash/Credit) pricing for Regular and "Little Sam" strategy panel. Sign cabinet to be painted SUNOCO BLUE.

Monument sign base to be painted SUONCO LT GRAY OR it can be masonry/stone material to match c-store if required by permitting.

Rendering
....for graphic purposes only and not intended for actual construction dimensions. For windload requirements, actual dimensions and mounting detail, please refer to final engineering specifications and install drawings.

## **Square Footage Totals:**

**Existing:** 

TBV

Proposed: 24.8 Sq Ft







NOTE:

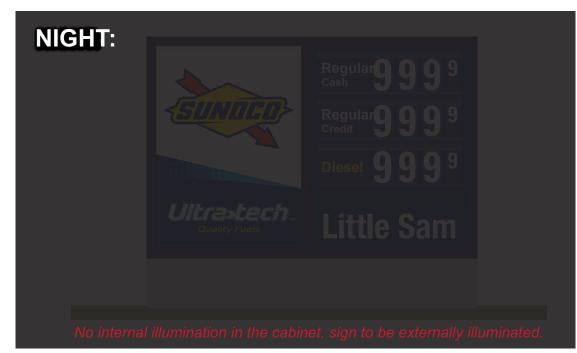
Final dimensions to be determined by Final Engineering

## DAY

NOTE: Sunoco logo to be street justified on both sides



Olympas Gray Skirt to be Supplied by Others



TOTAL: 24.8 Sq. Ft.

TOTAL IMAGING
IMAGING THE PETROLEUM INDUSTRY FOR OVER 30 YEARS

Revisions:	
Rev. 0 - Original Drawing	05/18/202
Rev. 1 - Added Everbrite MID rendering	05/24/202
Rev. 2 - Added updated MID.	10/20/202

Address: 3215 Roosevelt Ave. San Antonio, TX	Job Number: SUN-27938-SR Date: 05/18/2021	This of 1
Customer: EMPIRE CANOPY		сор
Drawn by: JH	Customer Approval:	<

is original drawing is property T.I. and is not to be exhibited, opied, or reproduced without permission.

---- Please initial here

# SUNDED

## **Premium Gas Canopy**

## 35'-11" x 24'-6" x 48" **Qty: 2 columns**

## **Existing Gas Canopy**

## Flat - NON Illuminated Fascia









2 Left Elevation



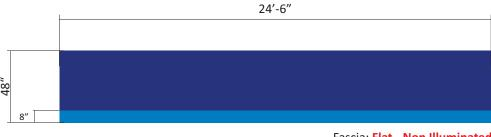
3 Rear Elevation



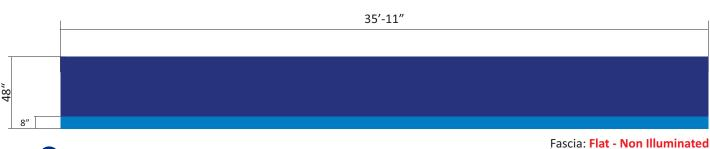
4 Right Elevation



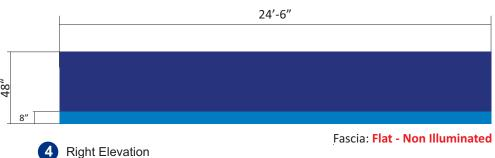




#### Fascia: Flat - Non Illuminated 2 Left Elevation



3 Rear Elevation



## Rev. 0 - Original Drawing TOTAL IMAGING Rev. 2 - 14" Wordmark. Removed Arrow/Diamond. IMAGING THE PETROLEUM INDUSTRY FOR OVER 30 YEARS

# 05/18/2021 10/20/2021

## Address: 3215 Roosevelt Ave. San Antonio, TX

**Customer: EMPIRE CANOPY** 

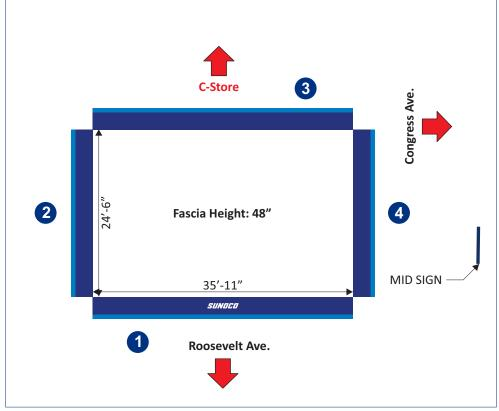
Drawn by: JH

## Scope of Work:

Remove and retain existing canopy mounted flood lights. Frame & install new 48" fascia. (Scope of work assumes new fascia will be installed over the existing sloped fascia with flashing) New pre-imaged Sunoco Blue/Lt Blue fascia panels to be FLAT NON-ILLUMINATED on all elevations.

Install Qty: 1 set Sunoco Channel Letters on front elevation (Centered)





	This original drawing is property
Date: 05/18/2021	of T.I. and is not to be exhibited,
	copied, or reproduced without

**Customer Approval:** 

- Please initial here

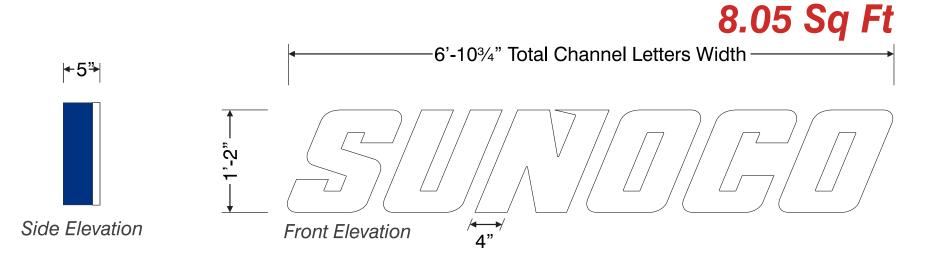
permission.



## **Channel Letters**

Channel Letters: SUN-CHLTSUN-14

Sunoco: 14" (1.17ft) x 6'-10-3/4" (14.29ft) = 8.05 Sq Ft



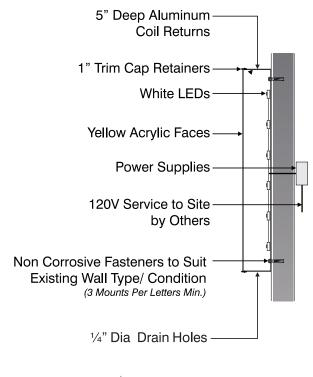
O-1 Channel Letters Overview

Scale | ½"= 1'-0"

All Mounting Hardware to be non-corrosive

All Holes & Seams to be Caulked & Sealed

All Letters to be UL Labled



O-2 Channel Letters Section View
| Scale | NTS



Revisions:	
Rev. 0 - Original Drawing	05/18/2021
Rev. 2 - Wordmark specs.	10/20/2021

Address: 3215 Roosevelt Ave.	Job Number: SUN-27938-SR	Thi
San Antonio, TX	Date: 05/18/2021	of co
Customer: EMPIRE CANOPY		
Drawn by: JH	Customer Approval:	<

his original drawing is property of T.I. and is not to be exhibited, copied, or reproduced without permission.

---- Please initial here



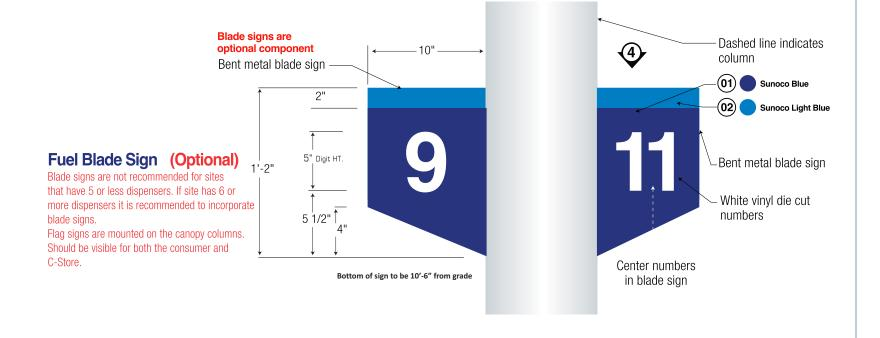
# CLEARANCE SIGNS & PUMP # SIGN SPECS

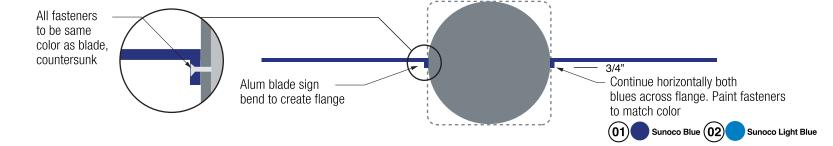
## **OPTIONAL**


## 1. Canopy Clearance **Sign should be positioned** in the most visible sight lines for consumers entering the forecourt. 2. Align off column as first Z priority. If that location **Canopy Support** does not provide adequate visibility, move to a position If column alignment is not visible to consumer that does. sight lines move to a new location that is. Follow rules outlined 3. Do not position Clearance sign under a Sunoco word mark sign C.L. -— -1 or Sunoco diamond sign when **Canopy Support** possible. Follow rules established on this sheet 4. (2) Clearance signs are typically used per canopy. If more are needed, seek approval from Sunoco reimage team Attach Clearance sign on under side of fascia Canopy Support **(D)** Plan View - Location of sign SCALE: 1 1/2" = 1'- 0" Determine clearance Metal blade sign height and change as 1'-9 1/2" (01) Sunoco Blue <u>1/2"</u> CLEARANCE 1 1/4" 3" digits 2 1/2"

1'-5 1/2" —

## PREVIOUSLY APPROVED BY THE HDRC









02

Sunoco Light Blue

Revisions:	
Rev. 0 - Original Drawing	05/18/202

Address: 3215 Roosevelt Ave.	Job Number: SUN-27938-SR	Th
San Antonio, TX	Date: 05/18/2021	of
Customer: EMPIRE CANOPY		
Drawn by: JH	Customer Approval:	<-

his original drawing is property of T.I. and is not to be exhibited, copied, or reproduced without permission.

----- Please initial here



## **Canopy Deck & Lighting**

## **Scope of Work:**

Pressure wash gas canopy decking.
Repaint gas canopy decking WHITE.
Existing lights are LED and are to remain.
Clean existing LED decking lights as needed.

Per Sunoco specifications, all gas canopy decks should be White;
diesel canopy decking should be painted Black.
Canopy decks should be clean and free of peeling paint.
Canopy decks that are not clean should be power washed.
Canopy decks should be freshly re-painted if the underside
was previously painted.


All canopy lights should be fully functional with clean lenses.

Damaged or missing lenses should be replaced.

If site does not currently have LED decking

lights they must be updated to LED.

## **Existing Gas Canopy Decking & Lighting**

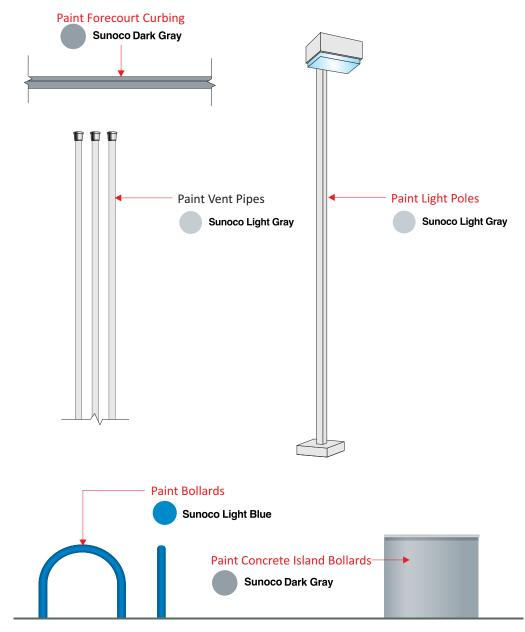




## **Forecourt Imaging**

## **Forecourt Scope of Work:**

Vent Pipes to be painted Sunoco Light Gray Forecourt Bollards to be painted Sunoco Light Blue Light poles to be painted Sunoco Light Gray Painted curbing to be re-painted Sunoco Dark Gray



Note: If bollards are stainless steel they are to remain unpainted



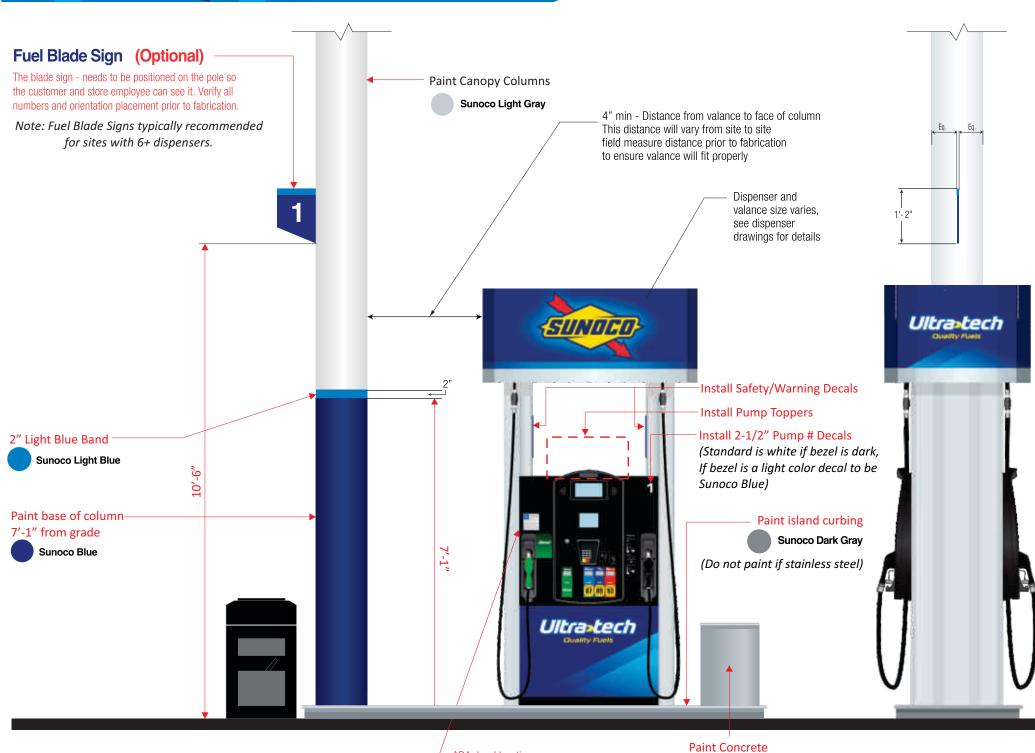
Revisions:	
Rev. 0 - Original Drawing	05/18/2023

Job Number: SUN-27938-SR  Date: 05/18/2021	TI O
Customer Approval:	<
	Date: 05/18/2021

This original drawing is property of T.I. and is not to be exhibited, copied, or reproduced without permission.

----- Please initial here

# **Under Canopy Imaging**



#### **Under Canopy Scope of Work:**

Dispenser islands to be painted Sunoco Dark Gray (Qty: 2)

Top of Canopy columns to be to be painted Sunoco Light Gray w/ bottom 7'-1" from grade painted Sunoco Blue with 2" Light Blue Band (Qty: 2)

Concrete islands to be painted Sunoco Dark Gray (Qty: 2)

Fuel Blade Signs installed (Qty: 2 sets) - Optional

Install trashcans (1 per dispenser), pump # decals, regulatory decals etc.

Install Pump Toppers (1 per dispenser)

Site only has 2 dispensers - No POP Column Frames or Arrows to be installed.

## PREVIOUSLY APPROVED BY THE HDRC



05/18/2021 Rev. 0 - Original Drawing

- ADA decal location,

apply to designated dispenser

> Address: 3215 Roosevelt Ave. San Antonio, TX

**Customer: EMPIRE CANOPY** 

**Island Bollards** 

Sunoco Dark Gray

Drawn by: JH

**Customer Approval:** 

Job Number: SUN-27938-SR

Date: 05/18/2021


This original drawing is property of T.I. and is not to be exhibited, copied, or reproduced without permission.

--- Please initial here



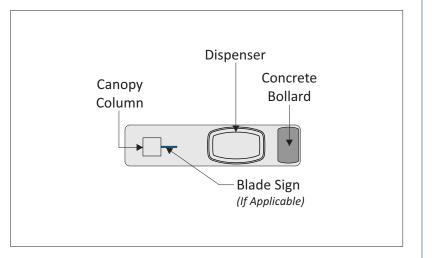
## **Under Canopy Imaging**

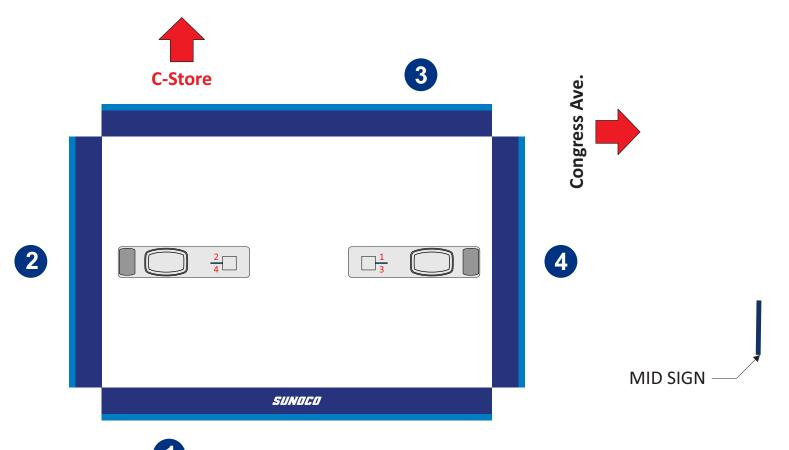
# SUNDCO





## **SITE KEY**









Revisions:	
Rev. 0 - Original Drawing	05/18/2021

Address: 3215 Roosevelt Ave. San Antonio, TX	Job Number: SUN-27938-SR  Date: 05/18/2021	This of T.
Customer: EMPIRE CANOPY		
Drawn by: JH	Customer Approval:	<

This original drawing is property of T.I. and is not to be exhibited, copied, or reproduced without permission.

----- Please initial here



## **Dispenser Imaging**

## PREVIOUSLY APPROVED BY THE HDRC

## **Existing Dispensers Under Gas Canopy:**



Gilbarco Advantage (3+0) with 87/89/Dsl Qty = 2



## **Gas Dispenser Scope of Work:**

Site to receive new refurbished Gilbarco Encore 500S dispensers (Qty: 2 3+1?). Dispensers will need to be re-imaged to Sunoco image specs with materials supplied by LSI / ProSign to include:

- a. SUNOCO Valances provided by ProSign to be fitted on all dispensers (Qty: 2)
- b. Install new Metal Door Skins (Qty: 2 set)
- c. Install LSI provided PID/Octane/Crind Overlay decals (Qty: 2 set)
- d. Install 2-1/2" Pump # Decal to dispenser crind/bezel.
- e. Health & Safety decals (2 per dispenser) installed on inside risers
- f. Install all required regulatory decals as needed (ethanol, low sulfur, ADA etc.)
- g. Install Qty: 2 Pump Topper Frames
- h. Risers are to be Gray or stainless steel.

## **Required Dispenser Items:**

	١	
Λ	Va	lanc

В **Octane Decals** 

C Fuel Grade Decals (PIDs)

D ULSD Decal (If applicable)

Health/Safety/Warning Decals

Ethanol Decals

G Door Skirt

H 2-1/2" Pump # Decals

Pump Topper

J ADA Decal

K Diesel Surround Overlay (If applicable)



Revisions:	
Rev. 0 - Original Drawing	05/18/202

Address: 3215 Roosevelt Ave. San Antonio, TX

**Customer: EMPIRE CANOPY** 

Drawn by: JH

Job Number: SUN-27938-SR

Date: 05/18/2021

**Customer Approval:** 

of T.I. and is not to be exhibited, copied, or reproduced without permission.

This original drawing is property

--- Please initial here




## **C-Store Imaging**

## Scope of Work:

## **No C-Store Image Work**

## **Existing C-Store**





TOTAL IMAGING
IMAGING THE PETROLEUM INDUSTRY FOR OVER 30 YEARS

Revisions:	
Rev. 0 - Original Drawing	05/18/2021

Address: 3215 Roosevelt Ave. San Antonio, TX	Job Number: SUN-27938-SR  Date: 05/18/2021	
Customer: EMPIRE CANOPY		
Drawn by: JH	Customer Approval:	

This original drawing is property of T.I. and is not to be exhibited, copied, or reproduced without permission.

----- Please initial hei



## **Color Specifications**



## **Sunoco Bright Blue**

Material / Color Match

Pantone Process Blue C Match

Color Usage on Site

Dispenser Valance and Skirt gradations, MID Gradation accent



Pantone 2935 C Match

3M Film - Intense Blue

Color Usage on Site

Canopy Fascia, Canopy Arrow Accents, Bollards, Blade Sign Accent, POP Accent, Architectural Forecourt Arrow Vertical Accent, Express Store fascia, Car Wash



## **Paint Spec**

**Sherwin Williams** 

Intense Blue - Satin Finish

Color Usage on Site Bollards





## **Sunoco Medium Blue**

Material / Color Match

Pantone 2935C Match

Color Usage on Site

Sign on Express Store



## Sunoco Blue

Pantone 288 C Match 3M Film - Sapphire Blue

ACM - Reynobond Duragloss 3000 Sapphire Blue

Color Usage on Site

Canopy Fascia, Dispenser, Canopy Column, Blade Signs, POP Frame, Architectural Forecourt Arrow, MID Panels, Undercanopy Kiosk Fascia, Express Store fascia, Car Wash




## **Paint Spec**

**Sherwin Williams** Sapphire Blue - Satin Finish

**Color Usage on Site** 

Canopy Column, Retro Fit MID

Structural Columns, Undercanopy Kiosk Fascia



## **Sunoco Light Gray**

Material / Color Match

SW 6253 Olympus White

Color Usage on Site

Canopy Columns, Vent Stacks, Site Lighting Poles, Undercanopy Kiosk Walls, Mullions for Kiosk if not approved approved colors, Express Store walls, Car Wash Walls



## **Paint Spec**

**Sherwin Williams** 

6253 Olympus White - Satin Finish

Color Usage on Site

Canopy Columns, Vent Stacks, Site Lighting Poles, Undercanopy Kiosk Walls, Mullions for Kiosk if not approved approved colors



## **Sunoco Silver**

Material / Color Match

Pantone 877 C Match

**Color Usage on Site** 

Valance Band, Unbranded diesel canopy fascia band



## Paint Spec

**Powder Coated Metal** 

Color Usage on Site

Valance Band

## **Sunoco Medium Gray**

Material / Color Match

Pantone Cool Gray 6 C Match

Color Usage on Site

Unbranded Canopy Fascia Wainscot on Car Wash



## Paint Spec

**Sherwin Williams** 6255 Morning Fog

Color Usage on Site Unbranded Canopy Fascia



## **Sunoco Dark Gray**

Color Usage on Site Canopy Island Curbs



## Paint Spec

**Sherwin Williams** 

6256 Serious Gray - Satin Finish

Color Usage on Site Canopy Island Curbs





## **Color Specifications**

## **Sunoco Yellow**

## Material / Color Match

Pantone 109 C Match

3M Films - Opaque - Bright Yellow - Translucent - Yellow

## Color Usage on Site

MID Sunoco Logo, Ultratech Logo, graphic Arrow on Canopy



## **Paint Spec**

## **Sherwin Williams**

Yellow 109 Custom - Satin Finish Color Usage on Site



9-501-001\_195 72931 12-02-20 82-62-321 2-02-4-001225

RELIDINGLIS YEL

9-5111-011\_105 72581 12/12/21 82-62-323 here 001225

CESTAN, HARMAN, HATCH

RELIDINGLISME. PMS 1939

# **Sunoco Warm Yellow**

## Material / Color Match

Pantone 116 C Match

## Color Usage on Site

Illuminated Formed Arrow on Canopy, Accent Vertical Band on Architectural Arrow



## **Paint Spec**

**Sherwin Williams** Yellow 109 Custom - Satin Finish

Color Usage on Site



## **Sunoco Dark Yellow**

## Material / Color Match

Pantone 7408 C Match

## Color Usage on Site

Digital Gradations on Arrow for Canopy to Create Dimension, Ultra Tech Arrow Gradations to Create Dimension



## **Sunoco White**

## Material / Color Match

White ACM / White Vinyl

## **Color Usage on Site**

Express Store fascia, Unbranded diesel valance, Unbranded diesel canopy fascia



## **Paint Spec**

Powder Coated Metal

## Color Usage on Site

Express Store fascia, Unbranded diesel valance, Unbranded diesel canopy fascia



## **Sunoco Red**

## Material / Color Match

Pantone 485 C Match 3M Films - Opaque - Tomato Red - Translucent - Red

## Color Usage on Site

Sunoco Logo



## Sunoco Green

## Material / Color Match

Pantone 355 C Match 3M Films - Opaque -Bright Green - Transluent - Vivid Green

## **Color Usage on Site**

Diesel Dispensers, Diesel Grade Labels

## **Material Part Summary**



#### **Contacts**

Jessica Davis - jdavis@prosign.net Meghan Langley - mlangley@prosign.net

#### Illuminated: DIAMOND **Decals:** ☐ Part # SUN-36-DIA-LED ☐ Part # SUN-36-DIA-VNL ☐ Part # SUN-42-DIA-LED Part # SUN-42-DIA-VNL ☐ Part # SUN-48-DIA-LED *{SUNDCO* ☐ Part # SUN-48-DIA-VNL Part # SUN-54-DIA-LED WORDMARKS **Decals:** ☐ Part # SUN-25-WM-VNL ☐ Part # SUN-25-WM-LED ☐ Part # SUN-32-WM-LED ☐ Part # SUN-32-WM-VNL SINIAI **Non-Illuminated:** Part # SUN-25-WM-NI

## **DISPENSER VALANCES**

Part # SUN-32-WM-NI

☐ Part # SUN-25-WMDSL

Part # SUN-32-WMDSL

☐ Part # SUN-25-WMUDSL

☐ Part # SUN-32-WMUDSL

Part # SUN-V-24x43x21

☐ Part # SUN-V-24x56x21

Part # SUN-V-24x56x27 Qty: 2

☐ Part # SUN-V-24x58x25

☐ Part # SUN-V-24x68x30 Part # SUN-V-24x56x36

☐ Part # SUN-V-16x50x34

Part # SUN-V-16x56x36

## **DIESEL:**

Diese Part # SUN-32-WMUDVNL

Part # SUN-V-24x43x21D

Part # SUN-25-WMD-VNL

☐ Part # SUN-32-WMD-VNL

Part # SUN-25-WMUDVNL

☐ Part # SUN-V-24x56x21D

☐ Part # SUN-V-24x56x27D Part # SUN-V-24x58x25D

☐ Part # SUN-V-24x68x30D

☐ Part # SUN-V-24x56x36D **UNBRANDED DIESEL:** 

Part # TBV

**Decals:** 

☐ Part # SUN-36-ARW-LED ☐ Part # SUN-42-ARW-LED

☐ Part # SUN-48-ARW-LED Non-Illuminated:

Part # SUN-36-ARW-NI

☐ Part # SUN-48-ARW-NI

☐ Part # SUN-42-ARW-NI

## **CANOPY ARROWS**

Part # SUN-36-ARW-VNL

☐ Part # SUN-42-ARW-VNL

☐ Part # SUN-48-ARW-VNL

## **VINYL BACKER FOR ARROW (IF FLAT FASCIA)**

Part # SUN-36-ABVNL ☐ Part # SUN-42-ABVNL

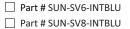
☐ Part # SUN-48-ABVNL Qty: 2 per Arrow Sign

☐ Part # SUN-36-ARW-VNL ☐ Part # SUN-42-ARW-VNL

☐ Part # SUN-48-ARW-VNL

## **SOLID COLORED VINYL**

☐ Part # SUN-SV37-BLUE ☐ Part # SUN-SV48-BLUE







Diane Day DDay@FederalHeath.com

## **POP POSTER FRAMES / ARROWS**



Part # SUN0012 POP Poster Frame

Note: Need Qty: 2 per dispenser



Part # SUN0013 Small Fuel Island Arrow

## **CANOPY COLUMN WRAPS**



Part # SUN0015 Qty: 2 2" Intense Blue Vinyl Decal

Note: Need Qty: 1 per canopy column

## **DISPENSER DECALS**

✓ Health & Safety Decal (Large) - 2 per dispenser required (Qty: 4)

☐ Health & Safety Decal (Small)

✓ Dispenser ADA Decal - (Qty: 2) 10% Ethanol Decals - (Qty: 4)

Note: These Decals are supplied by LSI and should be included in your custom quote.



## **CLEARANCE SIGNS / BLADE SIGNS (OPTIONAL)**



IF CHOSEN: ✓ Part # SUN001 Qty: 2



## IF CHOSEN:

✓ Part # SUN004 Qty: 2 ✓ Part # SUN-0006

Blade Sign 1-12 Number Set ☐ Part # SUN-007

Blade Sign 12-24 Number Set

## **REQUIRED TRASH CAN**



Part # 73720199 Qty: 2 30 Gal Black Waste/Windshield Hex Service Center w/ Anchor Kit & One Squeegee Note: 1 per dispenser required

For other optional items refer to the DCI Tab on the Sunoco Distributor Centennial Order Form

## **PUMP TOPPER FRAMES**



cpservice@commercialzone.com



Part # 911 (12" x 20" Side Mounted) Part # 910 Qty: 2

(12" x 20")

Fran@mmdisplays.com Bobdigiorgio@mmdisplays.com

Note: Everbrite, LSI & Fed Heath all require CUSTOM Site Specific Quotes. Please contact them directly for your site specific material quote(s)



NDarwich@Everbrite.com

Trevor Koehn

TKoehn@Everbrite.com



Kim.White@lsi-industries.com




Diane Day DDay@FederalHeath.com





# THIS SECTION TBD

EXISTING CANOPY STRUCTURE TO HAVE NEW IMAGE AND SIGNAGE:









EXSITING GROUND SIGN- TO BE REMOVED:





